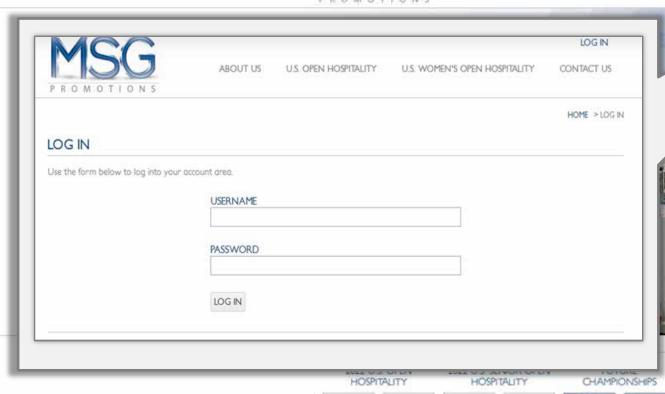




Client Log-in – www.msgpromotions.com



LOG-IN CREDENTIALS

Table Patrons:

U.S. WOMEN'S OPEN HOSPITALIT.

Username: USOPENtable

Password: 2022corporatepatron

U.S. OPEN HOSPITALITY

Client Log-in – www.msgpromotions.com



ABOUT US

U.S. OPEN HOSPITALITY

U.S. WOMEN'S OPEN HOSPITALITY

CONTACT US

LOG OUT

CLIENT AREA

TABLE PATRONS

Click on any of the links on the right side of the screen for more information pertaining to the various aspects of your involvement in the U.S. Open Corporate Hospitality Program.







2022 U.S. SENIOR OPEN HOSPITALITY



FUTURE CHAMPIONSHIPS







Jeanne Taylor



Danielle Bonder



Emily Gillard



Shelley Berlin



Kelly Segin



Cheryl Gasper



Roses Holden



Frank Holden



Erin Maher



Ashley Lodovice



Kim Malore

MSG Staff Assignments

NBC Sports – Mimi Griffin

Clubhouse – Jeanne Taylor & Ashley Lodovice

ProMedica – Mimi Griffin

Village on 18 – Jeanne Taylor

Village on 15 - Kelly Segin

Village on 14 – Emily Geosits

Suites on 13 – Danielle Bonder

Suites on 11 – Kim Malore

Suites on 6 – Cheryl Gasper

Founder's Club – Erin Maher & Roses Holden

Skybox on 18 – Frank Holden

Champions Pavilion - Shelley Berlin



EVERYTHING

1. Know All Aspects of the Package You've Purchased

▼ Location - In relation to the course



1. Know All Aspects of the Package You've Purchased

- **▼**Location In relation to the course
- ▼Package Type Tables in a tent or in a hardscape

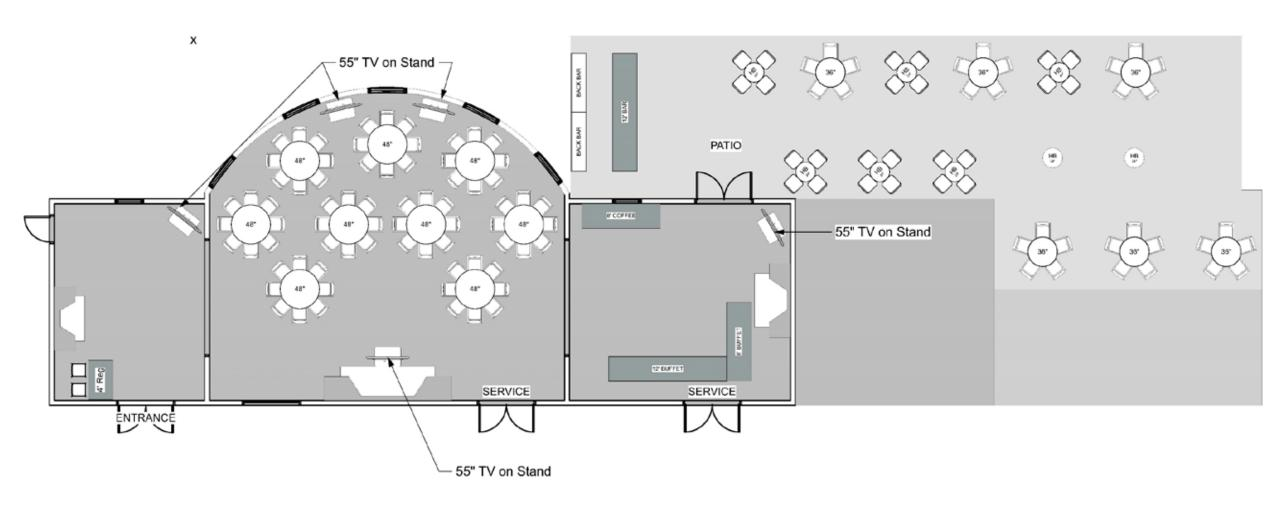








Ballroom Tables



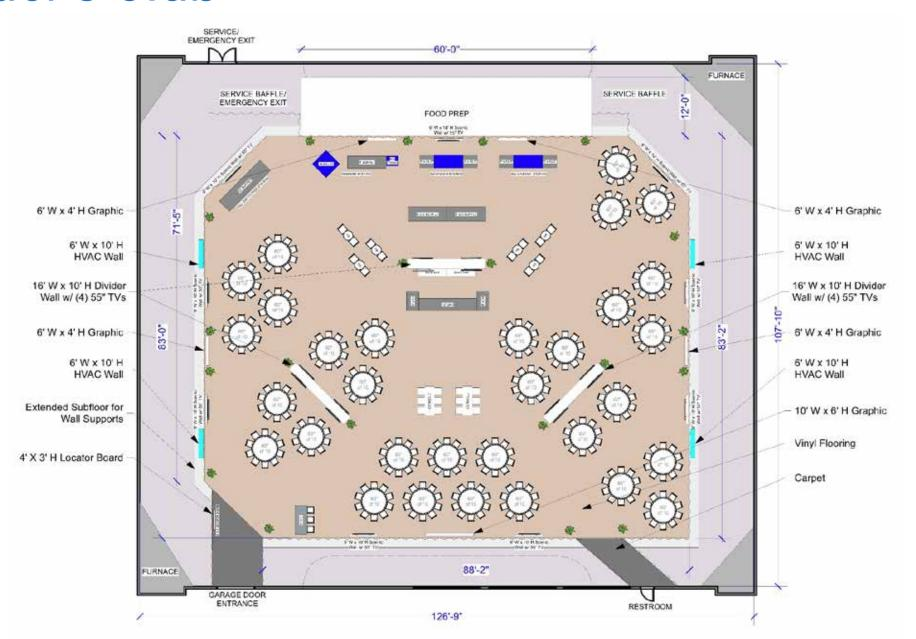








Founder's Club







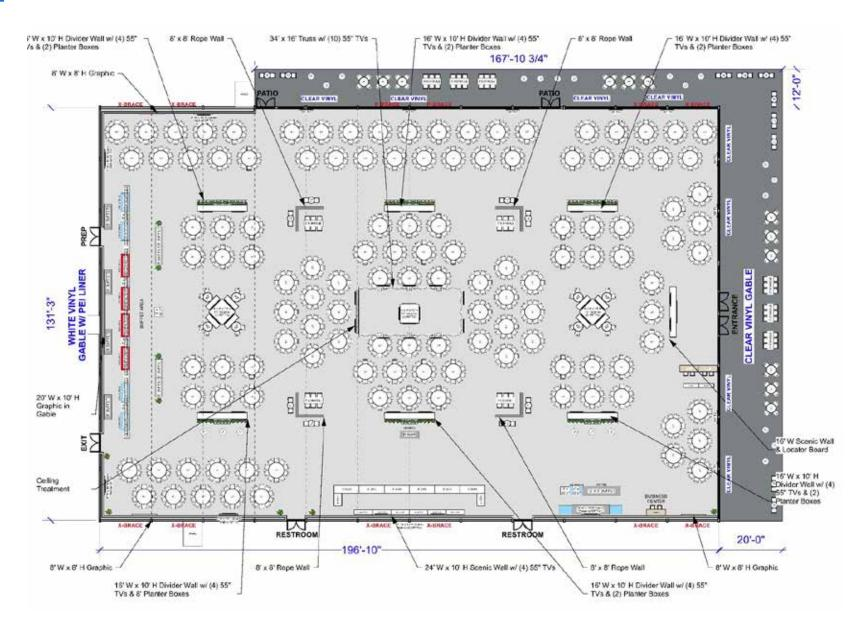








Champions Pavilion













1. Know All Aspects of the Package You've Purchased

- **▼**Location In relation to the course
- ▼Package Type Tables in a tent or in a hardscape
- ▼Amenities included Ticket and VIP Parking Allocations

	Package Tickets	Staff Tickets	Option Tickets	VIP Parking Passes
Ballroom	15	1	0	8
Founder's Club	15	1	2	8
Champions Pavilion	12	1	2	5



2. Organize All RSVP's & Finalize Last Minute Invitations



2. Organize All RSVP's & Finalize Last Minute Invitations

▼Hold tickets back for last minute needs



4. Other Considerations

Golf Opportunities

Charles River Country Club Meadow Brook Golf Club

Concord Country Club The Club at New Seabury

Dedham Country & Polo Club Salem Country Club

Lake Winnipesaukee Golf Club Thorny Lea Golf Club

The Harvard Club Vesper Country Club

The Kittansett Club

If interested, please contact Jeanne Taylor – jtaylor@msgpromotions.com



What to think about NOW:

- What is your in-hand date?
- Have you approved the proof of your products?
- Be on the look out for your product(s) arrival.
- What do you need to prepare for your load in day?
 - WE'LL BE THERE!!









U.S. Open Gift Cards

Gift cards available for purchase through USGA Corporate Merchandise Program

- Redeemable on-site at the U.S. Open Merchandise Pavilion through Sunday, June 19
- Not redeemable at any other location or website
- Starting at \$20.00 (increasing in any increments)
- Comes with card-stock envelope with USGA logo



U.S. OPEN



MERCHANDISE PAVILION



PRE-CHAMPIONSHIP OPENING June 10-12 • 10 a.m. - 6 p.m.



OPEN TO THE PUBLIC FOR 3 DAYS PRIOR TO THE CHAMPIONSHIP

24,000 square feet of U.S. Open merchandise awaits!

One-of-a-kind apparel designs and accessories — exclusive to

this year's championship — from 45 different brands!





- · Ralph Lauren
- Nike
- · Cutter & Buck
- Adidas
- · 47 Brand

- SDI
- · Vineyard Vines
- B. Draddy
- · EP NY
- Zero Restriction
- · Peter Millar
- Ahead
- · Imperial
- Under Armour
- · Straight Down

More than 400,000 U.S. Open-logoed items, including:

Polo Shirts · Outerwear · T-Shirts Children's Apparel · Caps · Bag Tags · Posters Headcovers · Golf Towels · Glassware ... and more!

Complimentary parking and short shuttle ride from Dexter Southfield School to The Country Club. GPS ADDRESS: 20 Newton St., Brookline, MA 02445



Merchandise Pavilion

- Visit the 24,000 sq. ft. Merchandise Pavilion between holes 1 and 18
- Pre-Champ Opening (Open to the Public)
 - June 10th June 12th
 - Open 10:00 a.m. 6:00 p.m.
- Visit the 6,600 sq. ft. Satellite Tent
 - Located left of Hole 14
 - June 13th 19th
- Over 500,000 logoed items available for purchase









U.S. Open Championship

- 122nd national championship
- First conducted in 1895
- Open to anyone with a Handicap Index of 1.4 or less
- 156 Players (Exemptions & Qualifiers)
- Qualifying Takes Place May-June, 2022
- 72-Hole stroke play
- Past champions include Tiger Woods, Jack Nicklaus,
 Arnold Palmer, Ben Hogan, Tom Watson



Championship Format

- Full field consists of 156 players
- The format is stroke play
- There is no Pro-Am at the U.S. Open
- Thursday & Friday players tee off in threesomes from 1st and 10th tee
 - 1st tee time on Thursday & Friday is approximately 6:45 a.m.
- The "cut" is made after 36 holes
 - Players with the lowest 60 scores plus ties
- Saturday & Sunday players tee off in twosomes from 1st tee only
 - Start times Saturday & Sunday determined by the size of the field



Championship Week Schedule

Monday, June 13th Practice Round

Tuesday, June 14th Practice Round

Wednesday, June 15th Practice Round

Thursday, June 16th 1st Championship Round

Friday, June 17th 2nd Championship Round

Saturday, June 18th 3rd Championship Round

Sunday, June 19th 4th Championship Round

Father's Day

Championship Hospitality Schedule

Monday, June 13th

Trophy Club Tickets

Tuesday, June 14th

Trophy Club Tickets

Wednesday, June 15th

All Table Options Open

Thursday, June 16th

All Table Options Open

Friday, June 17th

All Table Options Open

Saturday, June 18th

All Table Options Open

Sunday, June 19th

All Table Options Open

Playoff Format

Starting in 2018, the U.S. Open, U.S. Women's Open, U.S. Senior Open and U.S. Senior Women's Open implemented a two-hole aggregate playoff in the event of a tie at the end of 72 holes of stroke play.

If players are still tied after the two-hole playoff, the extraholes session will then move to sudden death.

The USGA will use holes #1 and #18 (on repeat) for the playoff

Weather Warning System





Weather Advisory, Watch & Warning

Weather Advisory

A Weather Advisory may be posted to alert spectators of specific weather conditions that will require certain precautions.

Weather Watch

A Weather Watch may be posted to alert spectators that dangerous weather is possible in 2+ hours and they should be prepared to take shelter or return to their vehicles.

Weather Watch Displayed in advance of any dangerous weather. Similar to a Severe Thunderstorm or Tornado Warning issued by the NWS. Intended for smaller time periods such as a window around 1 hour or so.

Weather Warning A Weather Warning may be posted to alert spectators that dangerous weather is approaching, and they should take immediate action including exiting all grandstands.

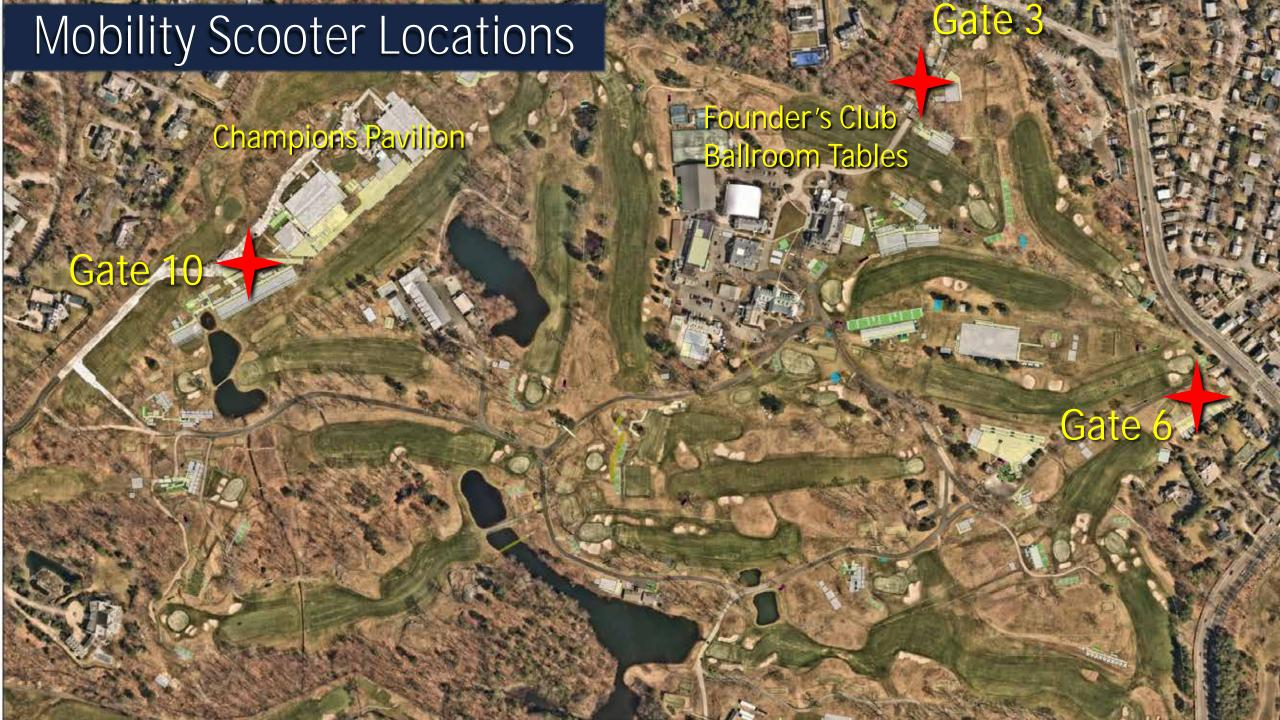
A suspension in play for dangerous conditions will be indicated by one prolonged air-horn blast. In the event of a suspension of play, grandstands will be cleared immediately.

Mobility Scooters

Complimentary mobility scooters are available to all fans on a first-come, first-served basis.

- **▼** Can not be reserved in advance
- ✓ Must be reserved by the person who will be using the scooter
- **▼** Mobility Scooter Tent Locations:
 - Gate 3
 - Gate 6
 - Gate 10





Disabled Services

Volunteers with multi-passenger golf carts will transport fans with disabilities to and from designated depot stops throughout the course via a fixed route



U.S. Open Volunteer Program

- § 3,572 Volunteers on 17 Committees
- § 45 U.S. States & 2 U.S. Territories Represented
 - § 500+ Brookline Residents
- § 10 International Countries Represented
- § 81% From Massachusetts
- § 87% From New England (MA, CT, RI, NH, VT, ME)
- § 902 Volunteers on the Waitlist
- § 17 Area Marshal Clubs







U.S. Open App



One Stop for All Things U.S. Open

- Access to Tickets
- Course Map
- Pairings
- Player Information
- Statistics
- Photos
- Articles
- Social Media
- What's Trending





Ticket Allocation

	Package Tickets	Staff Tickets	Option Tickets	VIP Parking Passes
Ballroom	15	1	0	8
Founder's Club	15	1	2	8
Champions Pavilion	12	1	2	5

Junior Tickets



Children 12 and younger admitted to the U.S. Open free of charge with a ticket-holding adult

Practice Rounds - 13 to 18 admitted free Championship Rounds - 13 to 18 - \$50 per day

Junior Tickets

Junior tickets DO NOT allow access into the corporate hospitality areas



Junior Tickets

Juniors are welcome in the hospitality areas as long as they have the proper ticket.





Mobile Tickets

- ✓ Mobile tickets were sent to all ticket purchasers starting on Monday, May 2nd
 - Tickets can be accessed through U.S.
 Open app, USGA ticket portal via usga.org or on the AXS app
 - Account Managers and all ticket recipients must have an AXS account to receive tickets





ACCESSING YOUR MOBILE TICKETS





DOWNLOAD THE AXS TICKETS APP

- App Store or Google Play



CREATE AN AXS ACCOUNT

 Create an account following the steps prompted; if you already have an account, log in to your existing account.



VERIFY EMAIL

You will receive an email from AXS.
 Click "VERIFY EMAIL"



ACCESS YOUR TICKETS

Return to the AXS app.

Click on the ticket icon in the bottom right toolbar. Your tickets will appear here and are ready to be used!

TRANSFER TICKETS

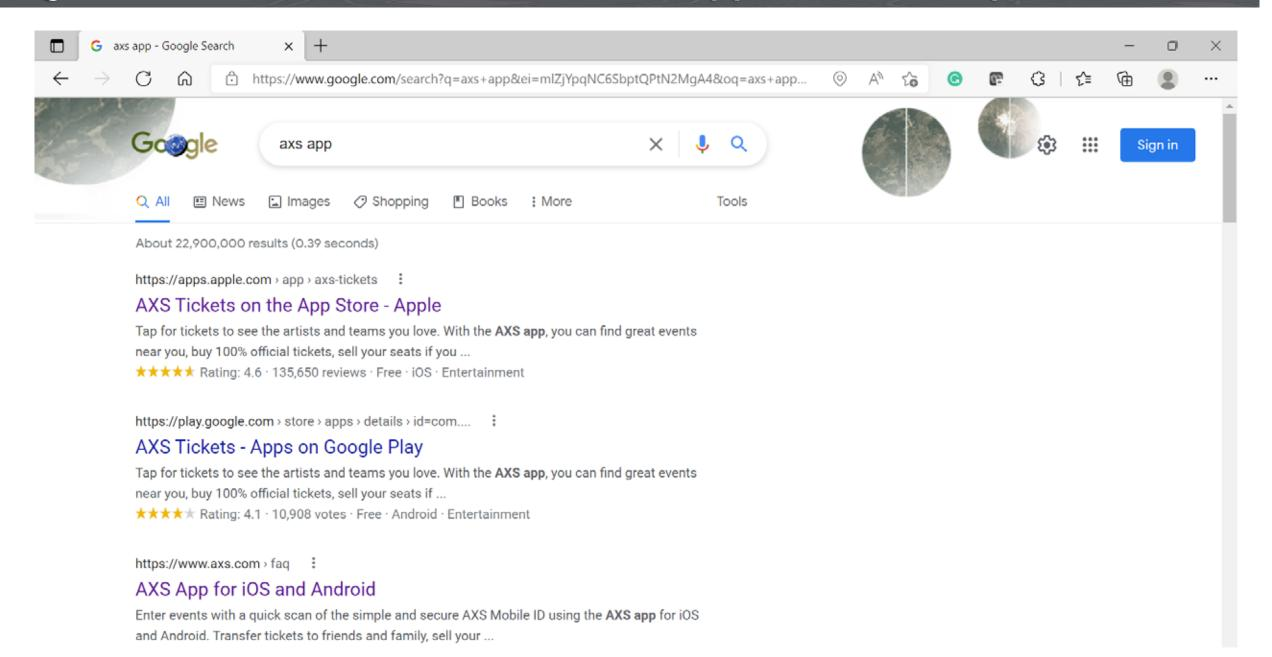
TO TRANSFER A TICKET, GO TO A TICKET AND SELECT TRANSFER.

The USGA will no longer be using paper tickets for entry into all tournaments. All tickets must be electronic through the AXS Ticketing App. To ensure you have your tickets, download and register your account to view your tickets prior to the tournament.

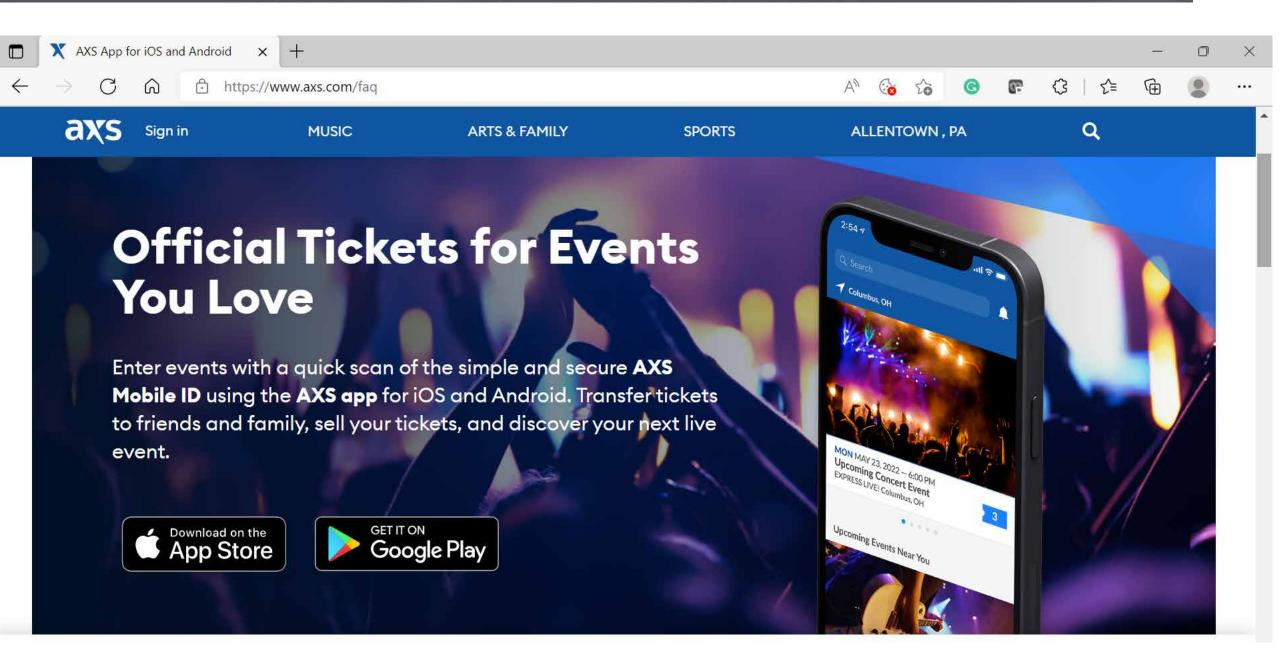
In order to access your tickets, download the AXS Ticketing App through the App Store or Google Play. Instructions on how to receive your tickets are listed below.

- 1. Download the AXS Ticketing App through the App Store or Google Play.
- 2. Create an AXS Account or login to an existing account.
- 3. Verify your email. You should receive an email and once received click "verify email".
- 4. Return to the AXS app and your account will be set up.
- To view your tickets, click on the ticket icon in the bottom right toolbar. You should now see your tickets.
- 6. If you wish to transfer your ticket, simply go to a ticket, and select transfer ticket.

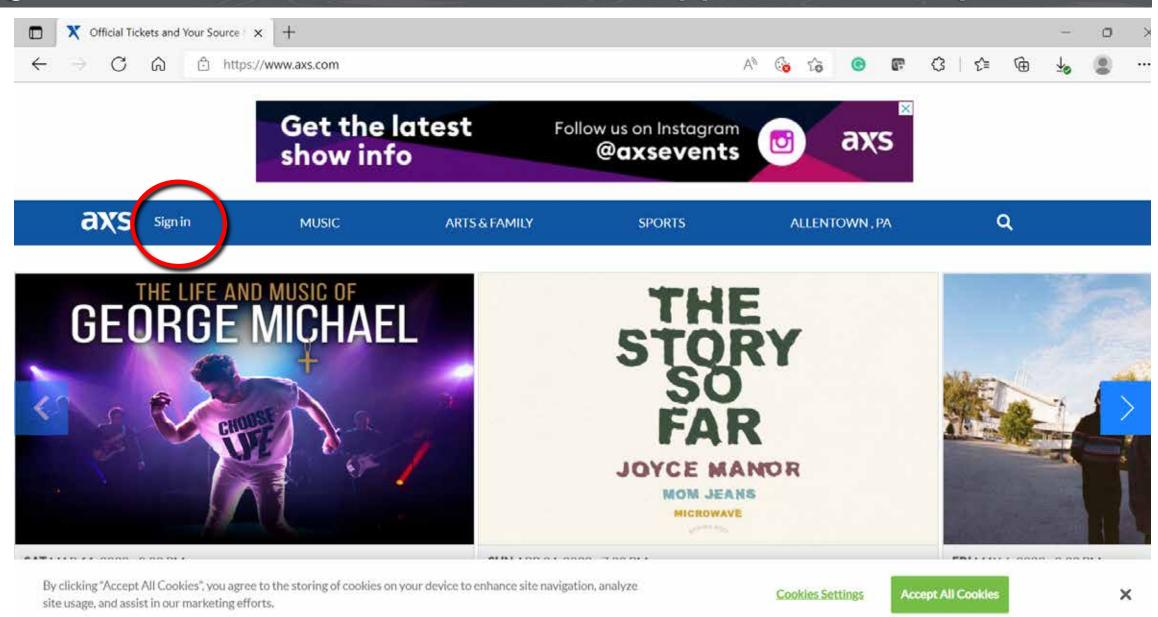
Digital Ticket Process – Download AXS app on Your Computer



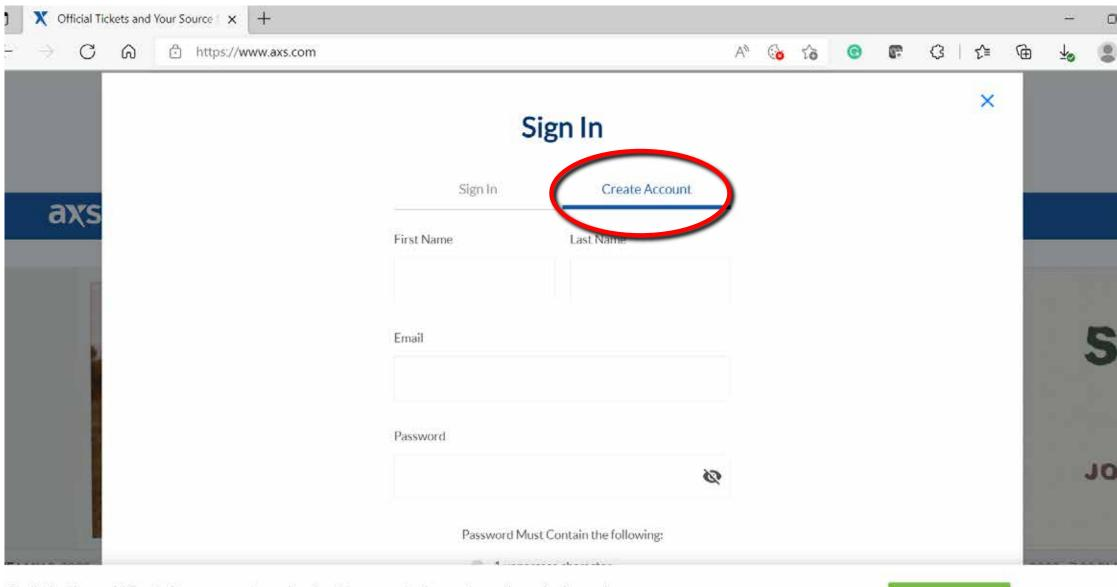
Digital Ticket Process – Download AXS App on Your Computer



Digital Ticket Process – Download AXS App on Your Computer



Digital Ticket Process – Signing In Or Creating An Account

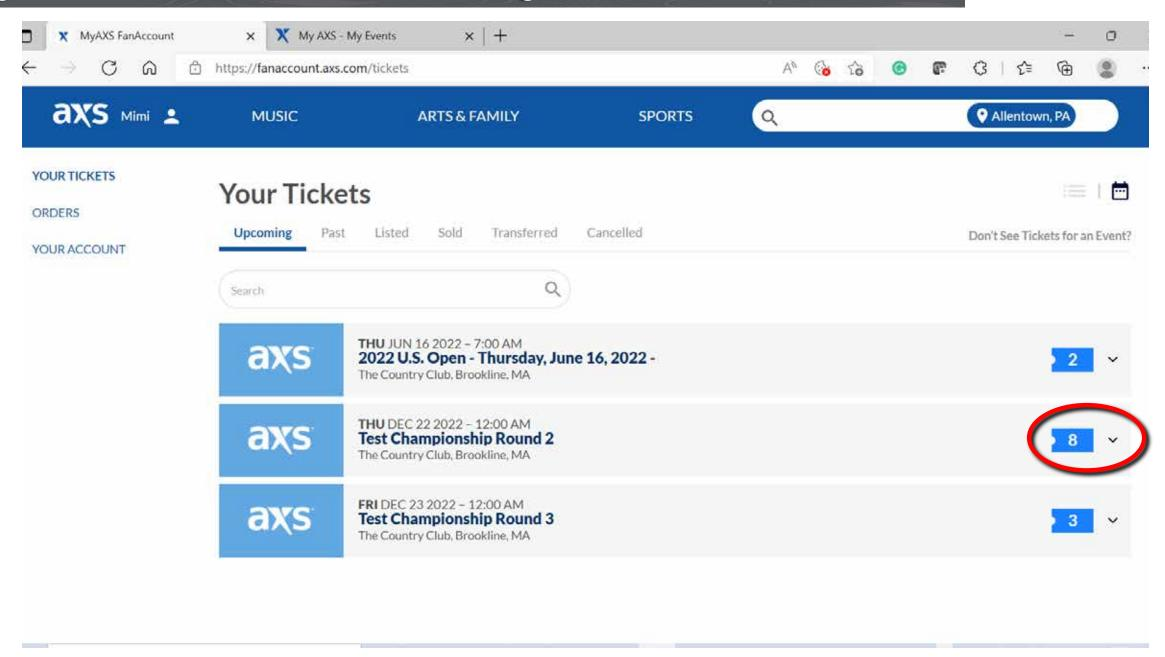


By clicking "Accept All Cookies", you agree to the storing of cookies on your device to enhance site navigation, analyze site usage, and assist in our marketing efforts.

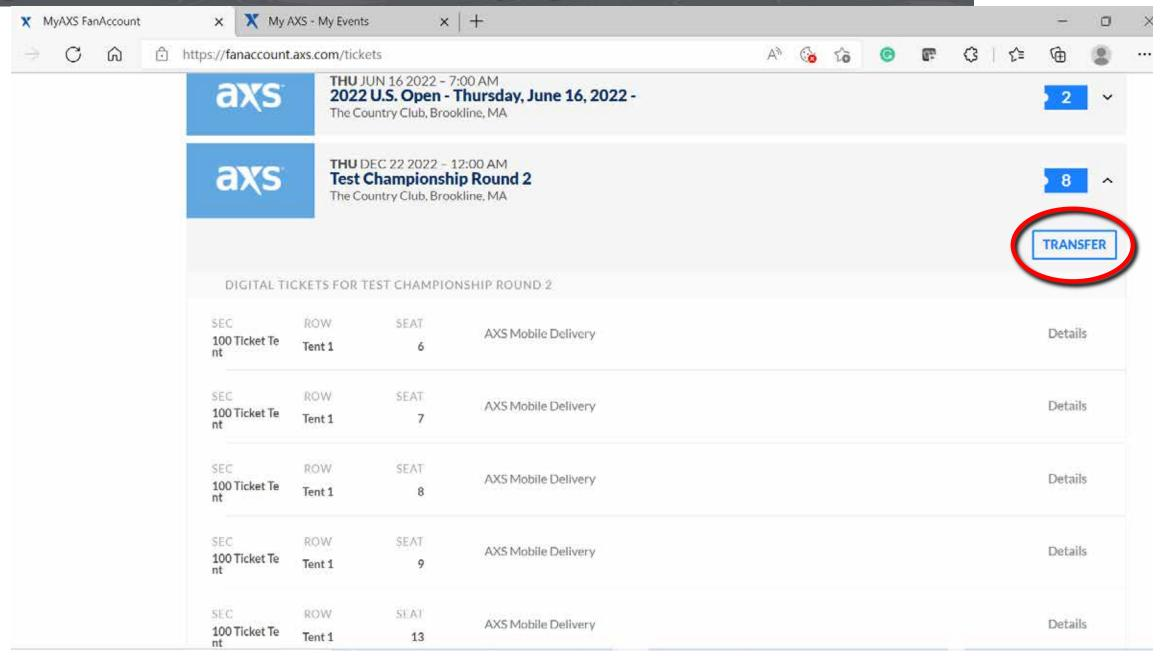
Cookies Settings



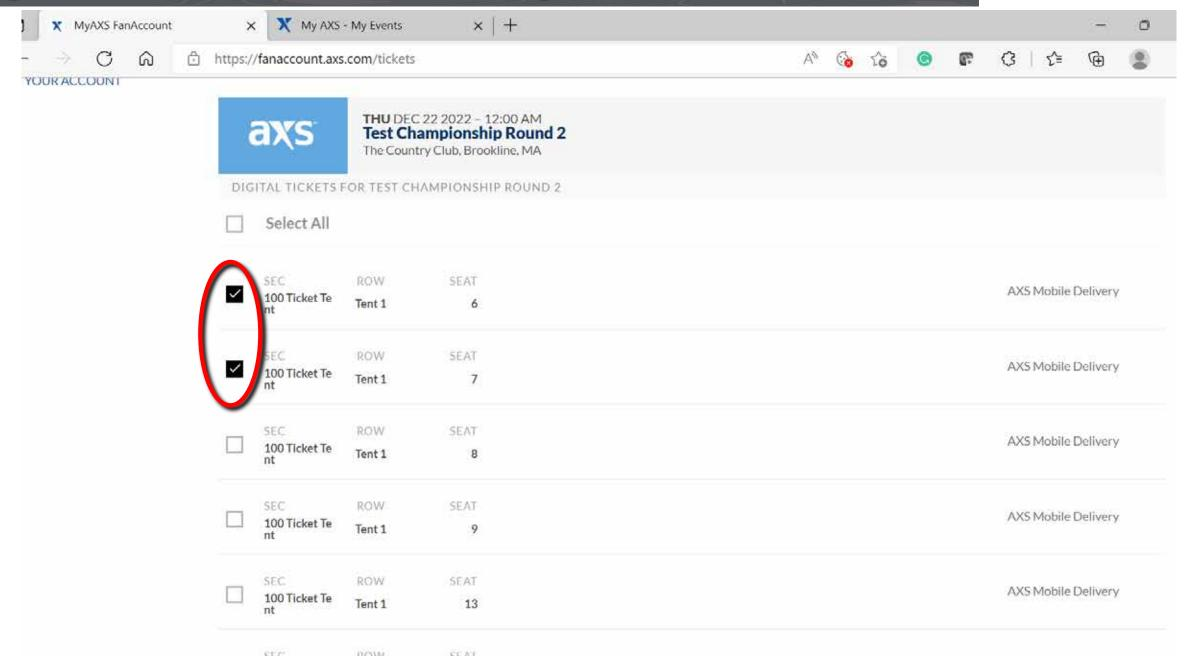
Digital Ticket Process – Accessing Your Tickets on AXS



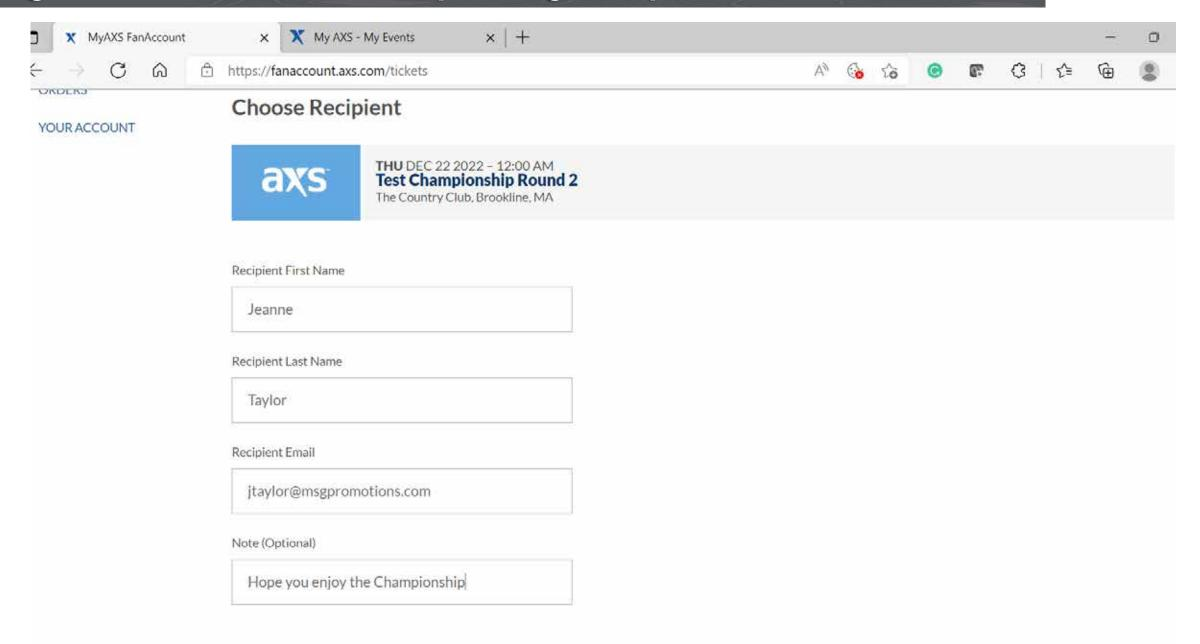
Digital Ticket Process – Identifying Tickets to Transfer



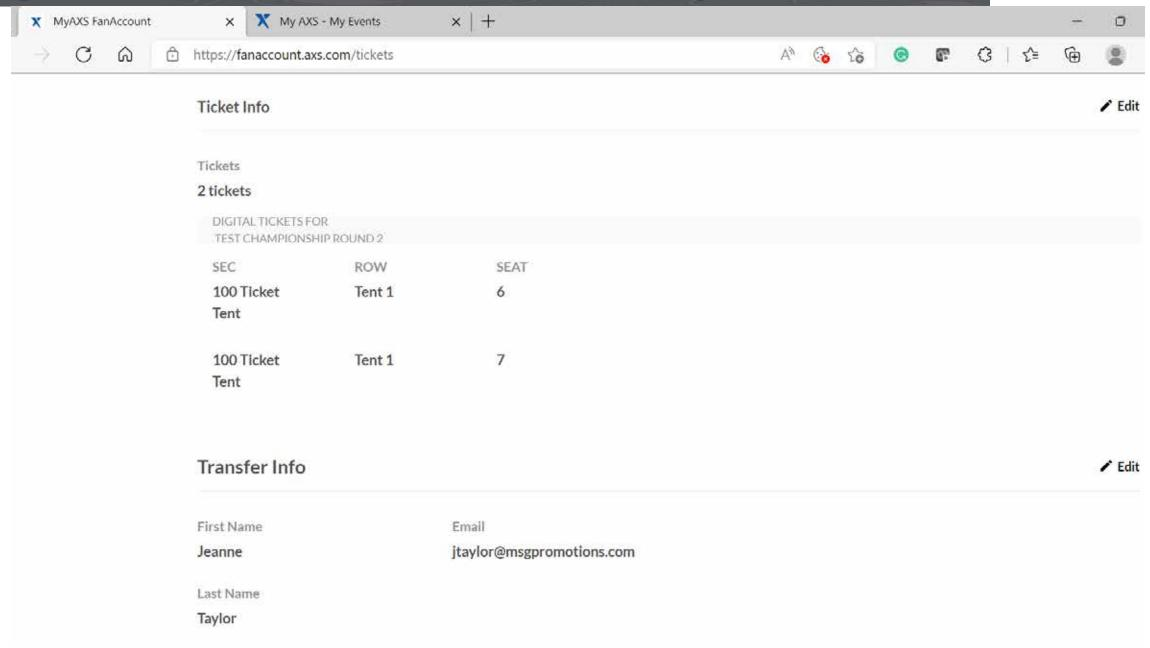
Digital Ticket Process – Indicating Tickets to Transfer



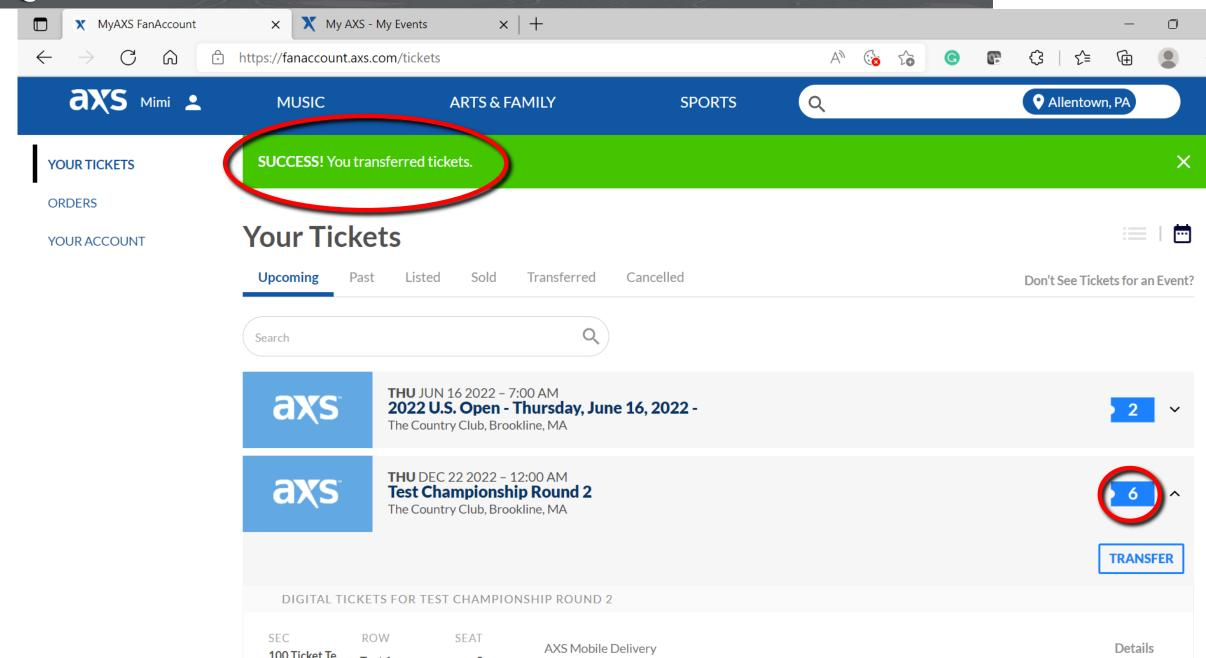
Digital Ticket Process – Inputting Recipient's Information



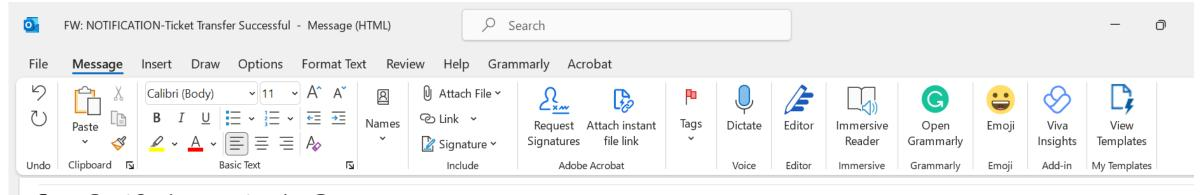
Digital Ticket Process – Transfer Summary



Digital Ticket Process – Transfer Confirmation



Digital Ticket Process – Transfer Confirmation Email



From: Guest Services <guestservices@axs.com>

Sent: Sunday, April 24, 2022 3:48 PM

To: Mimi Griffin <MGriffin@msgpromotions.com> **Subject:** NOTIFICATION-Ticket Transfer Successful

Hi Mimi,

You transferred 2 tickets to Jeanne Taylor for the following event:

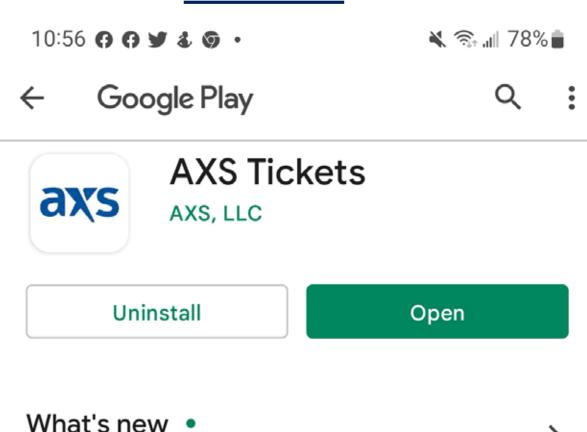
Test Championship Round 2 The Country Club, Brookline, MA Thursday 12-22-22 at 8:00 am CST

If the recipient already has an AXS account, they'll receive the tickets right away. Otherwise, they'll need to create an AXS account to claim the tickets.

2011-2022 AXS. All rights reserved.

Digital Ticket Process – Download AXS app on Cell Phone

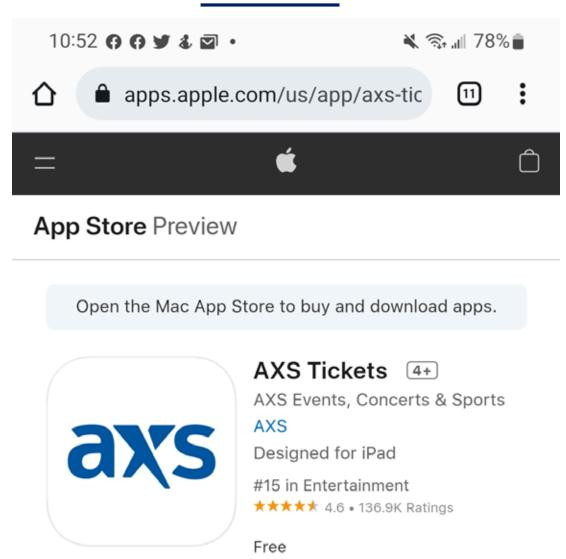
Android



This update includes performance improvements and bug fixes.

Last updated Mar 30, 2022

<u>iPhone</u>



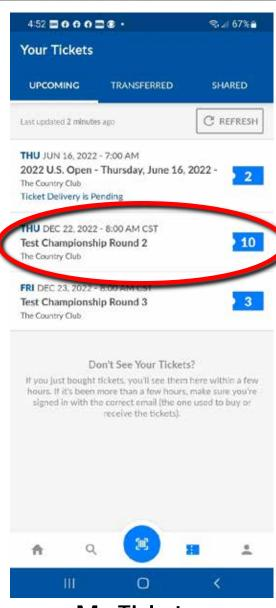
Digital Ticket Process – Accessing Your Tickets

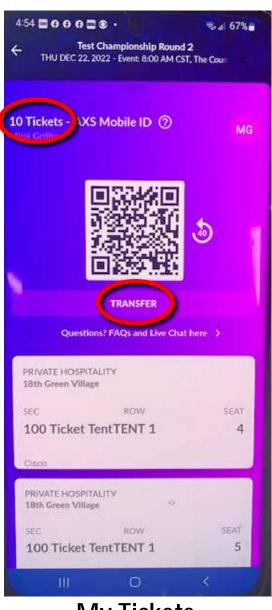
S. ... 67%

4:51 🖾 🛭 🖨 🗗 🕲 •









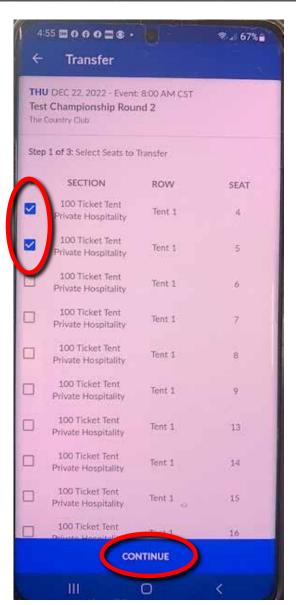
Home Screen Account Info

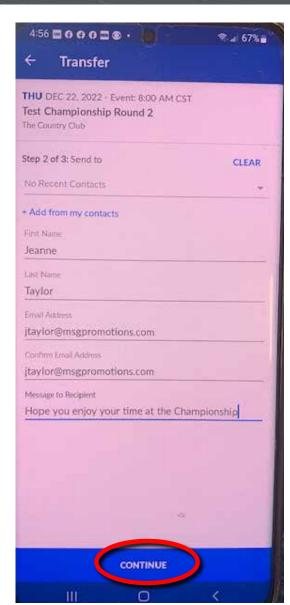
My Tickets

My Tickets

Digital Ticket Process – Transferring Tickets







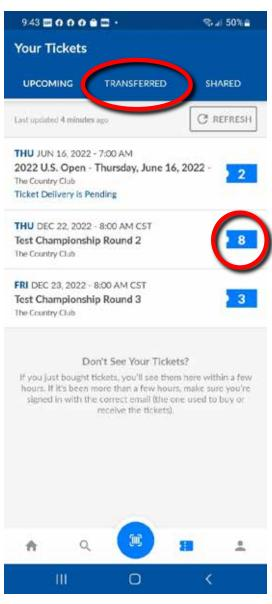


My Tickets

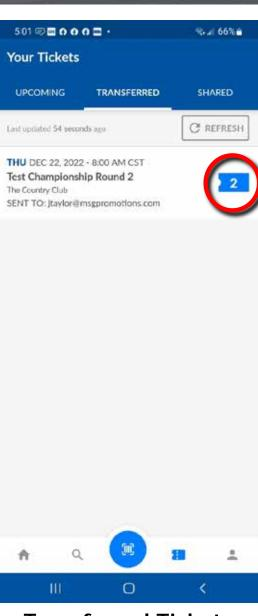
Transfer

Transfer

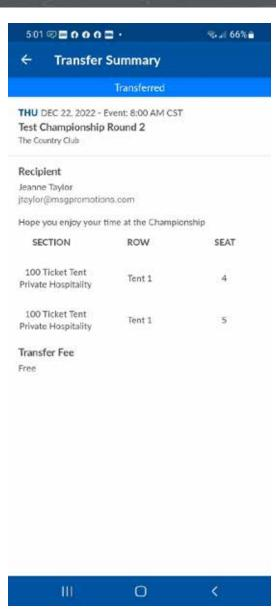
Digital Ticket Process – Transferring Tickets



My Tickets

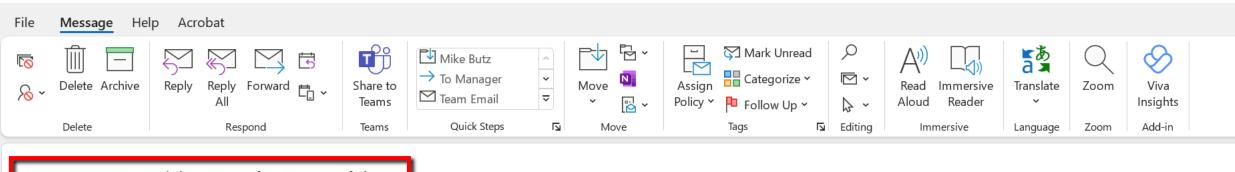


Transferred Tickets



Transferred Tickets

Digital Ticket Process – Successful Ticket Transfer



NOTIFICATION-Ticket Transfer Successful

Guest Services < guestservices@axs.com>





Hi Mimi,

You transferred 2 tickets to Jeanne Taylor for the following event:

Test Championship Round 2 The Country Club, Brookline, MA Thursday 12-22-22 at 8:00 am CST

If the recipient already has an AXS account, they'll receive the tickets right away. Otherwise, they'll need to create an AXS account to claim the tickets.



Fri 4/22/2022 4:58 PN

Frequently Asked Questions

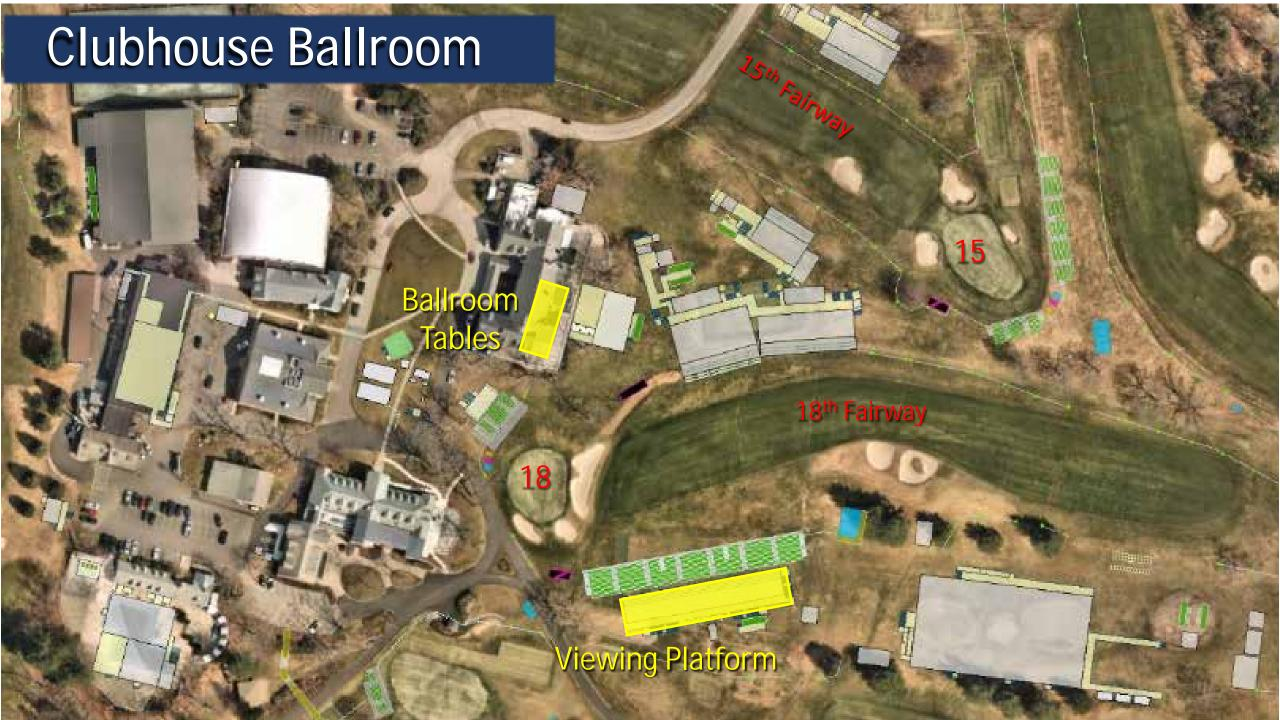
- 1. Can I send multiple tickets to one person?
 - Yes
- 2. Does the person receiving the tickets need an AXS account?
 - Yes
- 3. How do my guests access their ticket?
 - They will receive an email alerting them that tickets were sent along with detailed instructions for accessing the tickets
- 4. Can I print my tickets?
 - No
- 5. Can I use a screenshot of my ticket?
 - No

Frequently Asked Questions

- 6. What happens if someone can't use the ticket after receiving it?
 - They can send the ticket back to you or the USGA can retrieve the ticket for you.
- 7. What if I send the ticket to the wrong person?
 - If that person hasn't accepted the ticket then you can retrieve the ticket on your own. If they have accepted the ticket then the USGA Ticket Team will retrieve the ticket for you.
- 8. What if my guest doesn't have a smartphone or their phone runs out of juice?
 - They need to go to the Will Call tent at Gates 3, 5, 6, 9 or 10
- 9. Who do I contact for assistance?
 - USGA Ticket Office (800) 698-0661 or tickets@usga.org

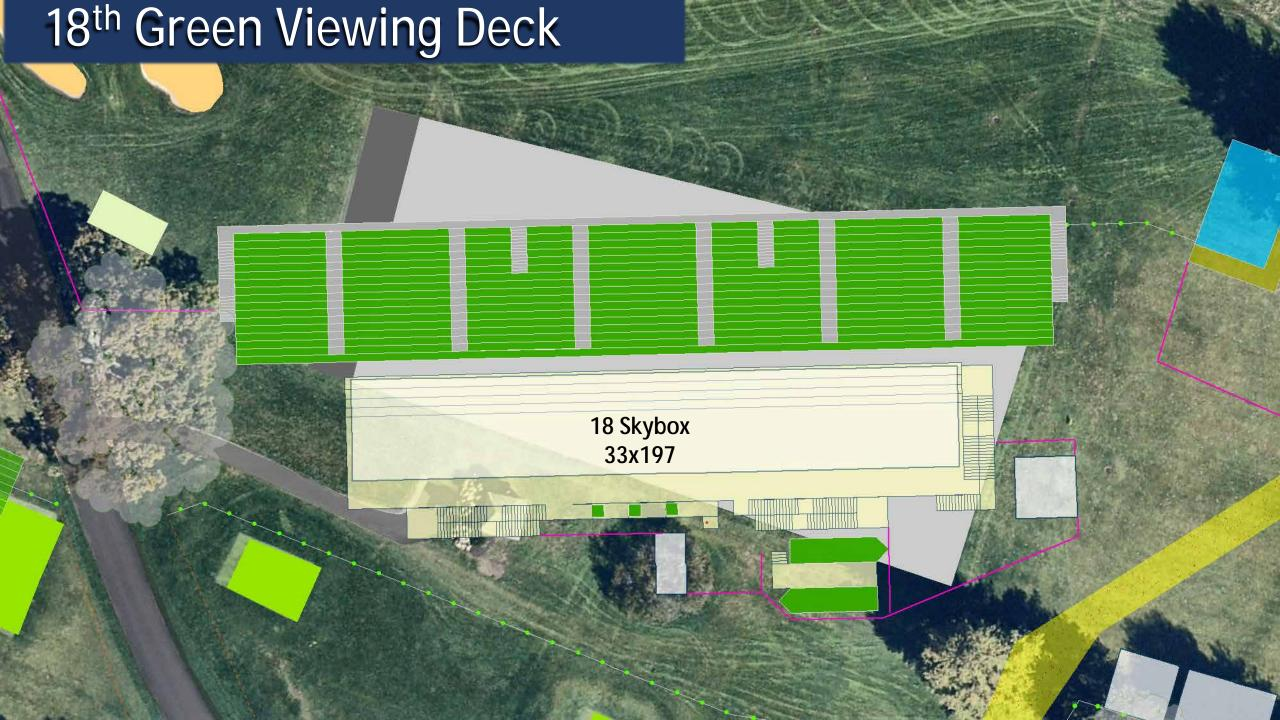
Corporate Hospitality Venues



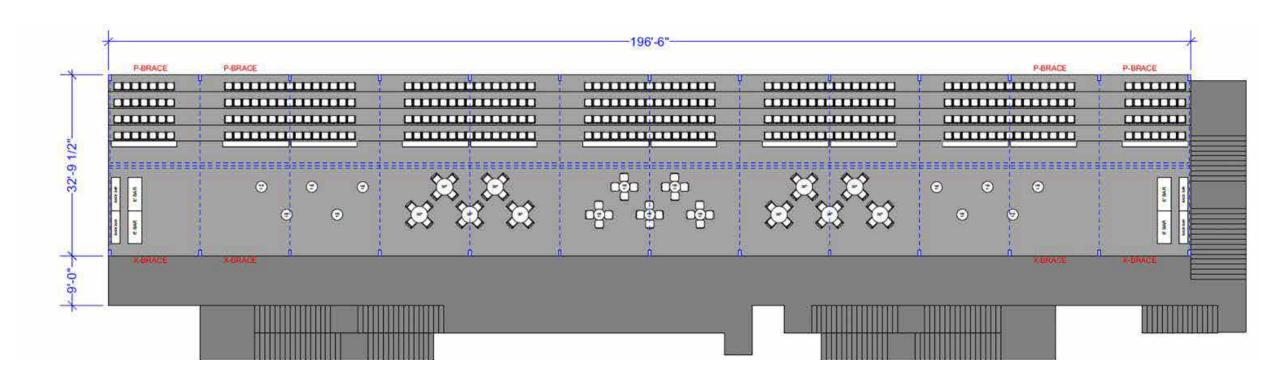


Clubhouse Ballroom



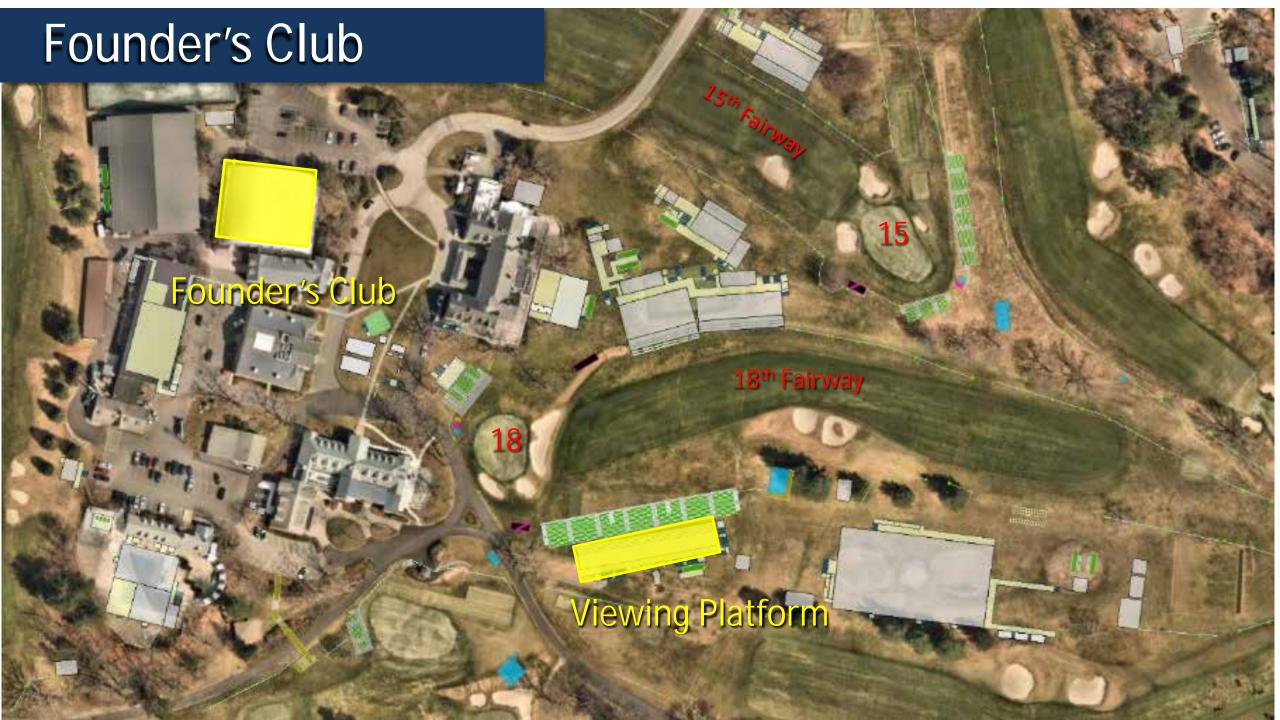


18th Green Viewing Deck




18th Green Viewing Deck





Founder's Club











Locator Maps



Directional Signs

1895 CLUB / TROPHY CLUB

CORPORATE SUITES

TUCKAHOE VILLAGE

SHINNECOCK VILLAGE



GATE 2/ LIRR

MERCHANDISE / GATE 1

TOP OF THE HILL

FAN CENTRAL

VOLUNTEER
VILLAGE



Access into Hospitality Areas



Access into Hospitality Areas

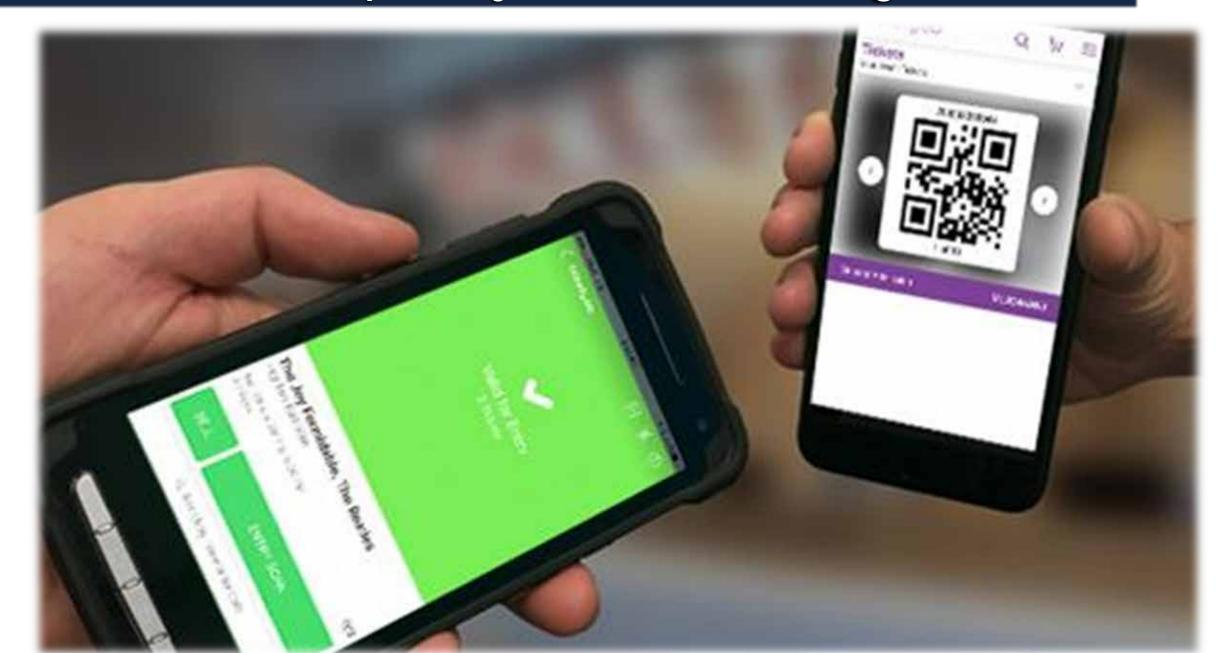


Access into the hospitality areas will be STRICTLY enforced


All areas will have dedicated staff including:

- MSG Promotions Staff
- Area Captains
- Interns
- Volunteers

Access into Hospitality Areas – Scanning Tickets



Access into Hospitality Areas



Access into Hospitality Areas – Wristband Process



Hospitality Services/ Business Center





Private Restrooms for Each Hospitality Area



No Smoking Policy

There will be a NO SMOKING policy enforced inside all table facilities, patio and viewing platform



Accessibility



Accessibility






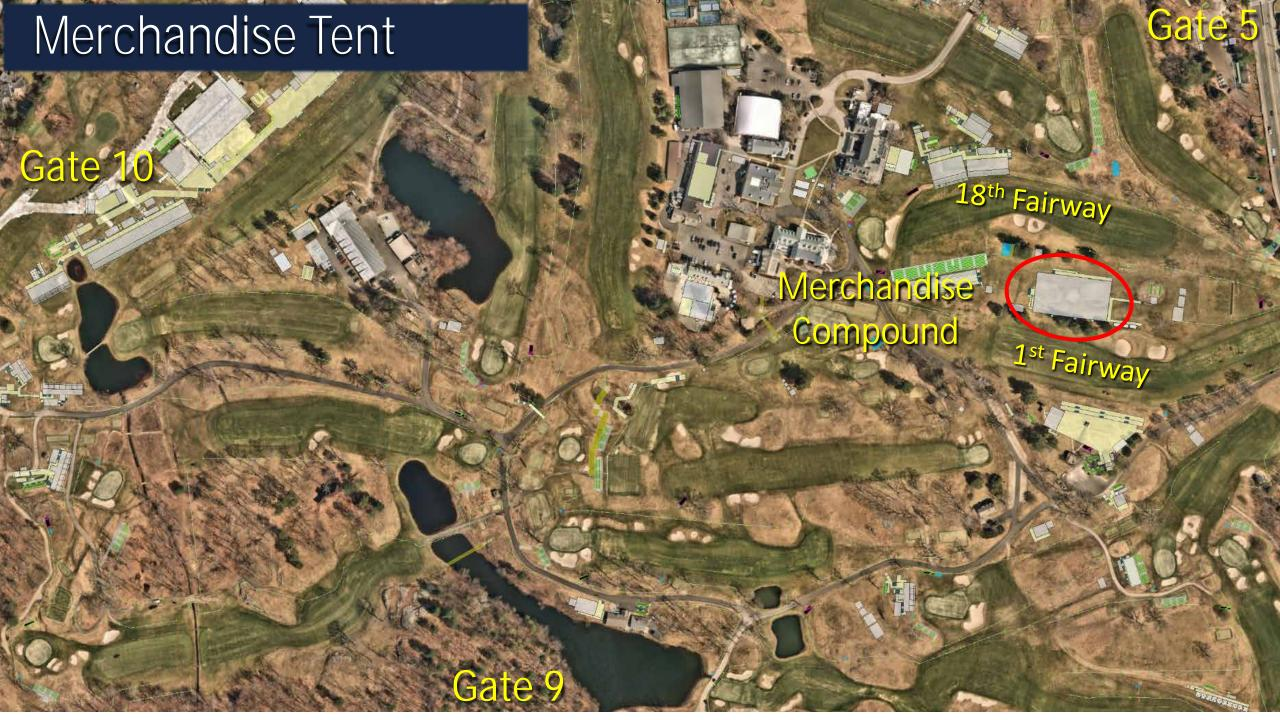




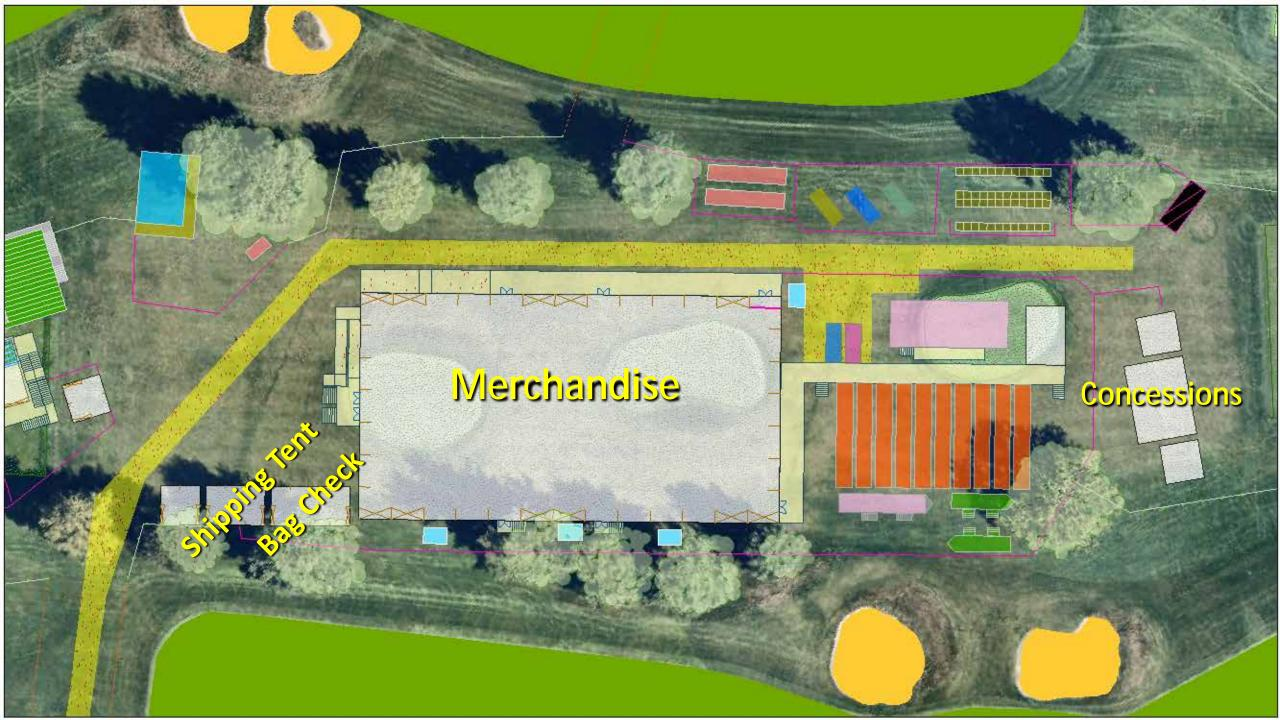












First Aid Tent Locations





▼ First Aid Tent Locations:

- Left of 16th Hole (Gate 3)
- Near the 2nd Tee (Gate 6)
- Near the 14th Fairway



Locator Maps

Maps with a You Are Here star will be placed around the grounds



Directional Signs

1895 CLUB / TROPHY CLUB

CORPORATE SUITES

TUCKAHOE VILLAGE

SHINNECOCK VILLAGE



GATE 2/ LIRR

MERCHANDISE / GATE 1


TOP OF THE HILL

FAN CENTRAL

VOLUNTEER VILLAGE



Admission Gate Hours



Practice Rounds

6:00 am - 7:00 pm

Championship Rounds

Thursday & Friday

6:00 am – conclusion of play

Saturday & Sunday

7:00 am – conclusion of play

Will Call/ Ticket Resolution





Prohibited Items

LIST OF PROHIBITED ITEMS

To expedite admission into the Championship, it is recommended that all prohibited items are safely stowed prior to arriving at the Championship. Please be sure to read the following list of prohibited items carefully:

- No Weapons (regardless of permit, including but not limited to firearms or knives)
- No Explosives and/or Fireworks of any kind
- No Tablets and/or Computers (mobile devices smaller than 7" are permitted, subject to mobile device policy)
- No Drones
- · No Selfie Sticks
- No Cameras (point and shoot, film, or DSLR) or Video Cameras (other than Monday through Wednesday for personal use only)
- · No Noise-Producing Devices (including portable speakers)
- · No Backpacks, Briefcases, Purses and/or Bags larger than 6" W x 6" H x 6" D in their natural state

NOTE: Transparent/clear plastic hand and shoulder bags no larger than 12" W x 12"

H x 6" D are permitted.

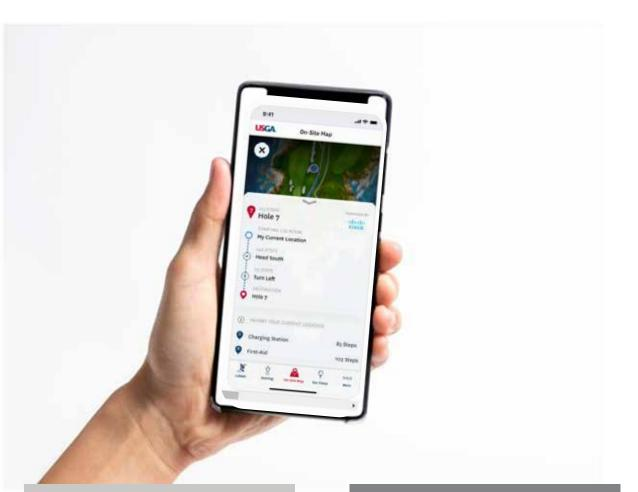
Prohibited Items

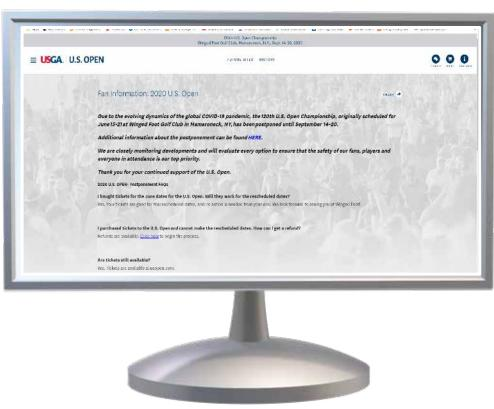
- · No Signs, Posters, Banners and/or other Sports Paraphernalia or Memorabilia
- · No Food and/or Beverages except for medical or infant needs
- · Water Bottles (32-ounce size or less, no glass) are permitted provided they are empty upon arrival
- No Glass, Coolers, Aerosol Cans and/or Spray Bottles except for medical or infant needs
 - NOTE: Personal-care items (3-ounce size or less) are permitted.
- No Pets (other than service animals as defined by the ADA assisting disabled individuals)
- No Lawn Chairs and/or Oversized Chairs
- · No Ladders and/or Step Stools or other similar items
- · No Bicycles allowed inside admission areas or on the Championship grounds
- · No other items or actions deemed unlawful, dangerous or disruptive by the USGA and/or Championship Security Personnel, in their sole discretion

NOTE: The USGA reserves the right to amend the List of Prohibited Items at any time to provide a safe and secure Championship.

Prohibited Items


A complete list of items prohibited at the U.S. Open Championship is available on the U.S. Open website and on the U.S. Open app.





Screening for Prohibited Items

EVERYONE attending the championship will pass through a security checkpoint and magnetometer.





Screening for Prohibited Items



Non-Divest Security Screening

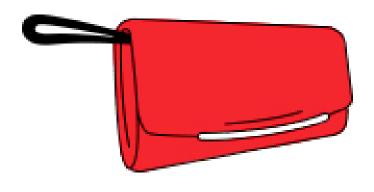


Bag Size Regulations

NON-CLEAR BAGS

6" x 6" x 6"





Bag Size Regulations

No Backpacks, Briefcases or Bags larger than 6"W x 6"H x 6"D in their natural state.



Bag Size Regulations

CLEAR BAGS

12" x 12" x 6"



NON-CLEAR BAGS

6" x 6" x 6"



Corporate Bag Tag

Allows Corporate Planners To Bring One Oversized Bag

- One per company
- Bag tag and ID tag are sent with your VIP Parking passes
- Valid throughout the Championship week
- Bag tag and ID tag MUST be affixed to your bag at all times
- Bag is still subject to search
- Disallowed items not permitted with bag tag









Approved Computer Device Stickers

- Intended for the staff person hosting your hospitality who is bringing a laptop or tablet to the championship each day.
 - The sticker must be affixed to the device at all times.
 - The device must remain inside your hospitality area throughout the day. The use of laptops and tablets is prohibited on the course.
- Approved Device Stickers will be sent with your VIP Parking Passes.
 - President's Room 5
 - 200 Ticket Tents 10
 - 100 Ticket Tents 5
 - 75 Ticket Tent 4
 - 50 Ticket Tent 3
 - 30 Ticket Suites 2







Approved Computer Device Stickers

Bringing a device in an oversized bag?

You will need BOTH

Approved Sticker on your device







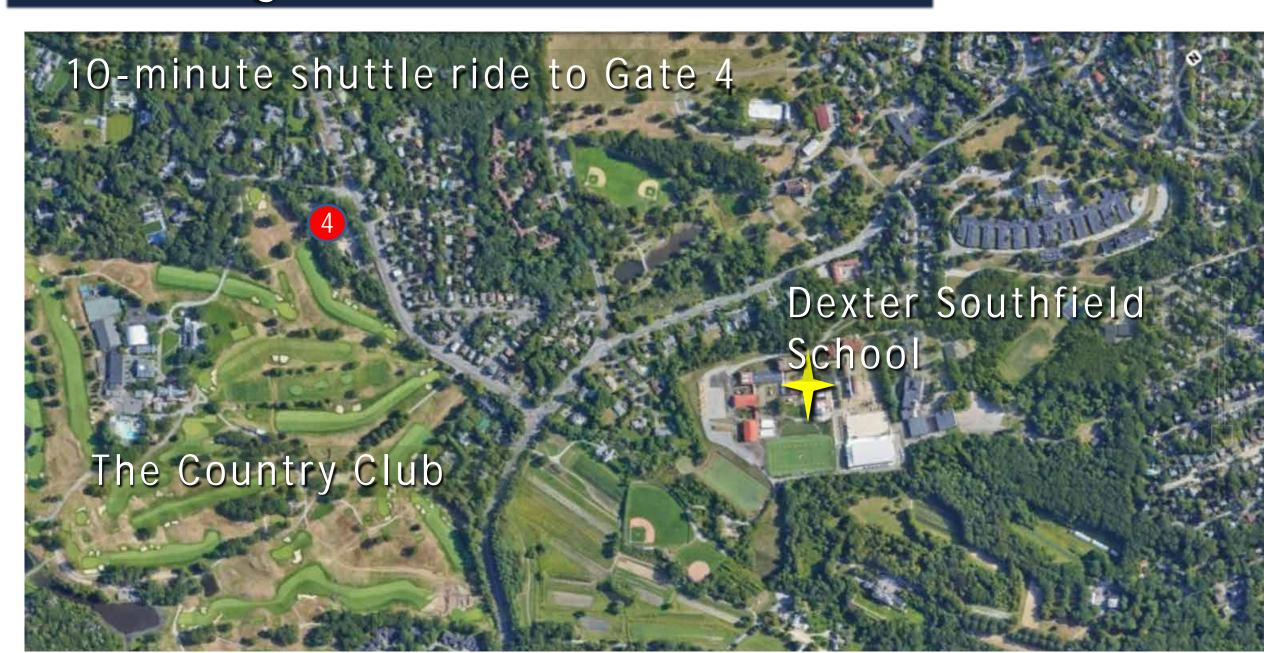
Prohibited Items Facilities







VIP Parking – Ballroom & Founder's Club





VIP Parking – Champions Pavilion – Boston College





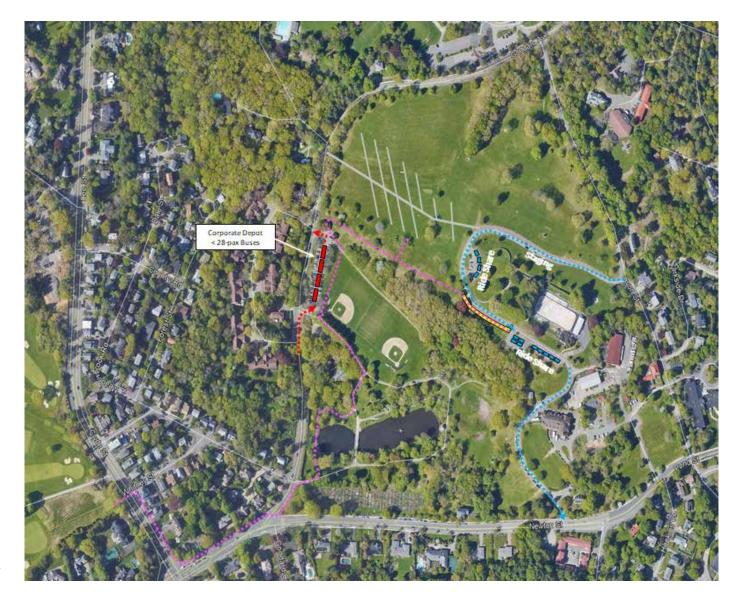
Ride Share & Bike Parking



Ride Share & Bicycles

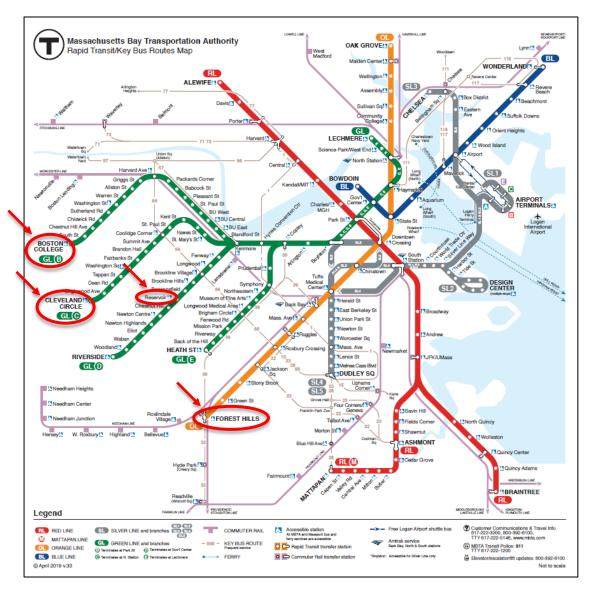
Ride Share (Passenger Drop-Off) will only be allowed at Larz Anderson Park, with access limited to 12-passenger or less vehicles.

- O.6-Mile walk to Gate 6
- No shuttle service to TCC
- § UBER Support / Geofencing
- Second modifications and traffic patterns remain in effect for ride share services
- S Bicycle parking at Larz Anderson and Pine Manor College
- § "Western" ride share location at Founders Park



MBTA – Mass Transit

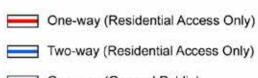
- MBTA Orange Line Forest Hills Station (Primary Option) – Drops at Gate 6 (2nd tee)
 - **\$** Shuttle 15-minutes to Newton Street depot (Gate 6)
- MBTA Green Line Boston College Station (B Line) – Drops at Gate 5 (17th Fairway)
 - **\$** Shuttle 20-minutes to Clyde East depot (Gate 5)
 - Walk to Boston College Chestnut Hill Campus Shuttle Depot (0.5 miles)
- MBTA Green Line Cleveland Circle Station (C Line) – Drops at Gate 5 (17th Fairway)
- MBTA Green Line Reservoir Station (D Line) – Drops at Gate 5 (17th Fairway)
 - **\$** Shuttle 10-minutes to Clyde East depot





Vehicle Size Restrictions

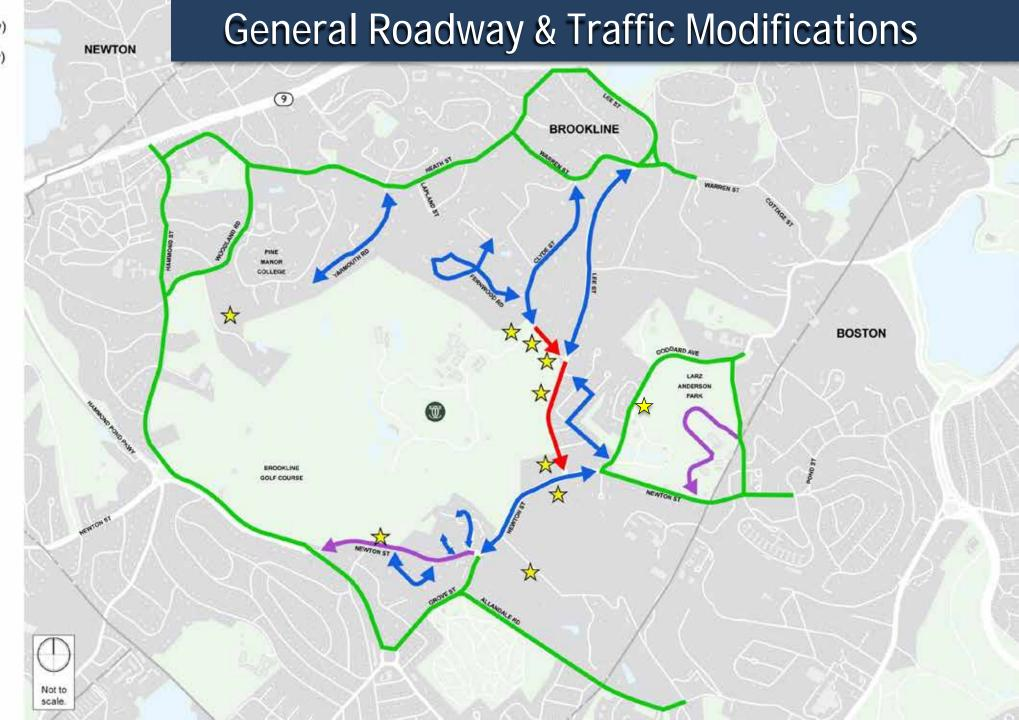
Parking Area/ Vehicle	Sedan	SUV	Econoliner/ Conversion Van (19' or less)	Sprinter Van	Mini-Coach	Coach Bus
Dexter Southfield School	Yes to Park	Yes to Park	Yes to Park	No to Park	No to Park	No to Park
Boston College – Brighton Campus	Yes to Park	Yes to Park	Yes to Park	No to Park	No to Park	No to Park
Ride Share (Larz Anderson Park)	Yes to Drop	Yes to Drop	Yes to Drop	No to Drop	No to Drop	No to Drop



One-way (General Public)

Two-way (General Public)

Shuttle Bus Destination



Limited Access Plan – Impacted Neighborhoods

To ensure a safe, secure perimeter around TCC and mitigate unwarranted fan parking – access to the below neighborhoods will be controlled via Resident & Resident Guest parking passes.

- § Benjamin Place
- S Clyde Street
- S Country Road
- S Dale Street
- **\$** Fairgreen Place
- Fernwood Road
- Forest Street
- § Hallwood Road
- S Larkin Road
- Lee Street
- Meadowbrook Road
- Newton Street
- Whitney Street
- Yarmouth Road



Uninterrupted access for residents, emergency services, mail/packages, school buses, waste collection, and other residential services.



